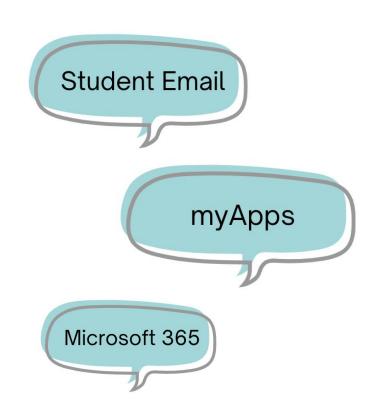




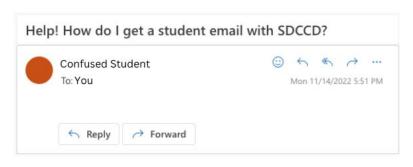
Student Email and Microsoft 365

Joint School Meeting - 03/08/2023



- Student email: @student.sdccd.edu
- Cloud platform to access Microsoft applications
- 1TB storage on OneDrive
- Install Microsoft Office to your personal computers

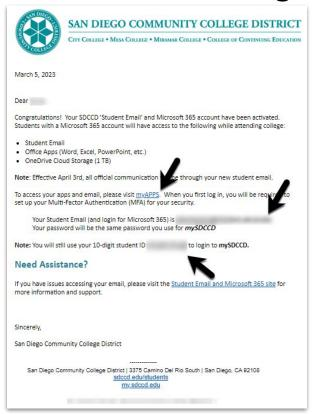
Scenario:





- ✓ Enrolled at least with 1 class for the current term
- ✓ Does not have an S40 hold on their account
- Does not already have another student.sdccd.edu on their account

How can students get started?



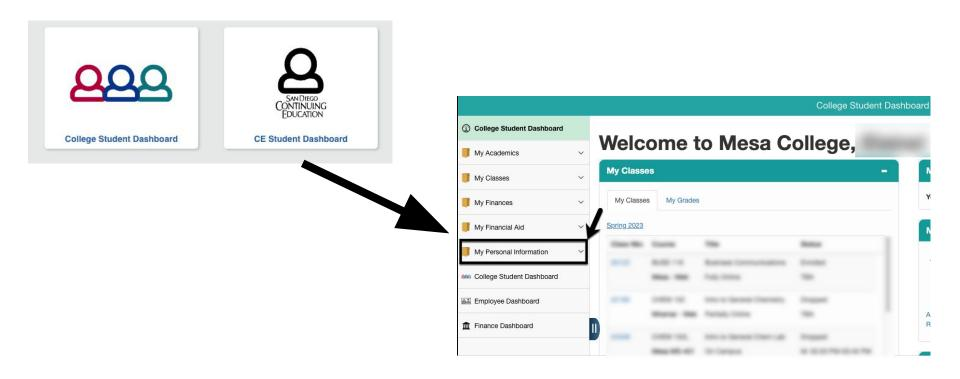
- Students will receive an email notifying them to set up their student email 2 hours after enrolling into a class
- The student's full SDCCD email address will be their log in

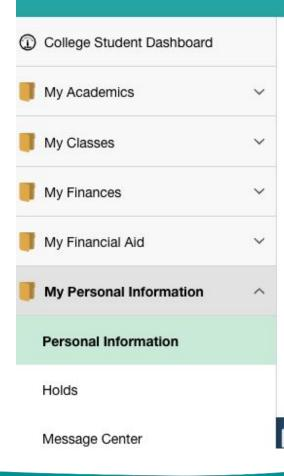
First Name: Happy
Last Name: Student
hstudent@student.sdccd.edu

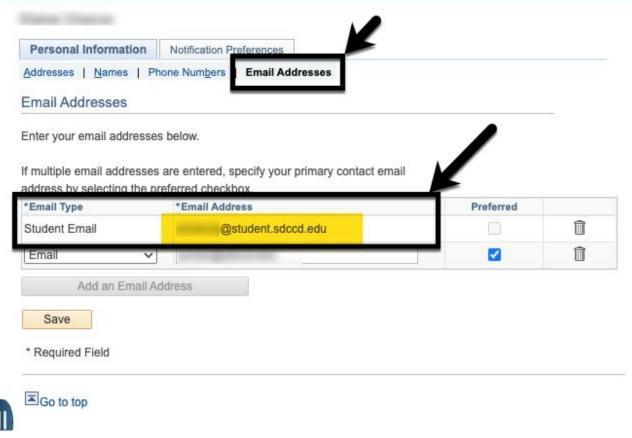
 Their password will be the same password to their student portal -> mySDCCD



How to find my student email if I am a student?

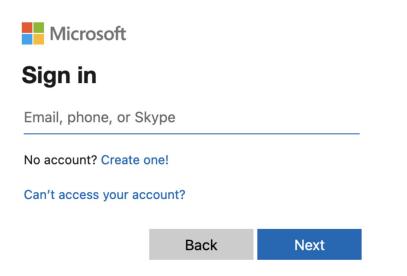




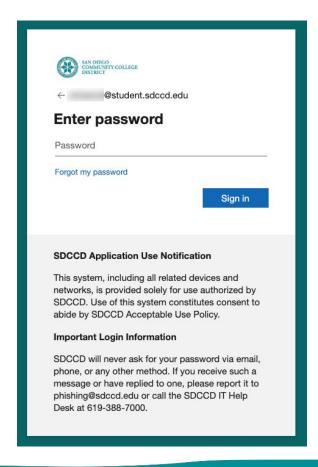


Steps to set up Student Email:

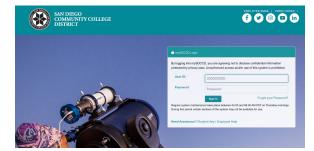
1.



- http://myapps.sdccd.edu
- Students will type in their full SDCCD student email address
- Click Next



 The password will be the same password for the student portal (mySDCCD)







More information required

Your organization needs more information to keep your account secure

Use a different account

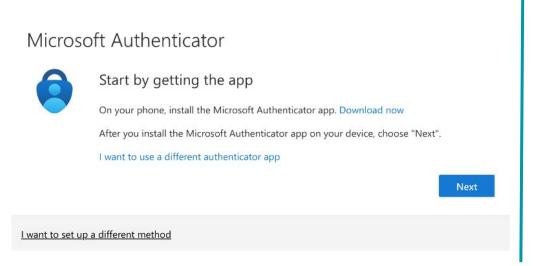
Learn more

Next

Click Next

4. MFA

> an authentication method that requires you to provide two or more verification factors to gain access to an application



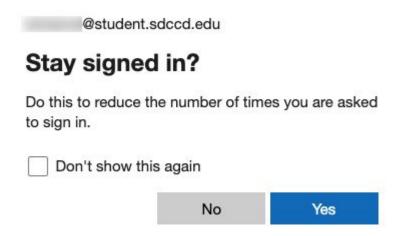
- Microsoft Authenticator (Mobile App)
- 2. Text or Phone Call
- 3. Other Authenticator App (Google Authenticate)

What are the options for students who do not have access to phone, mobile devices, etc?

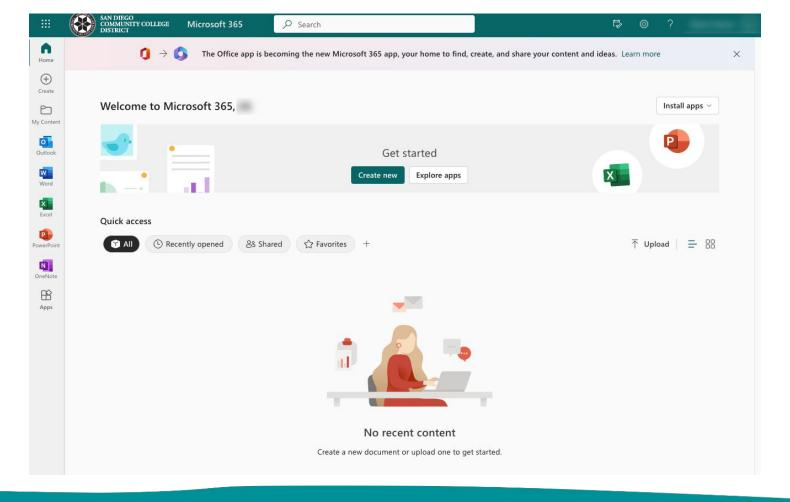


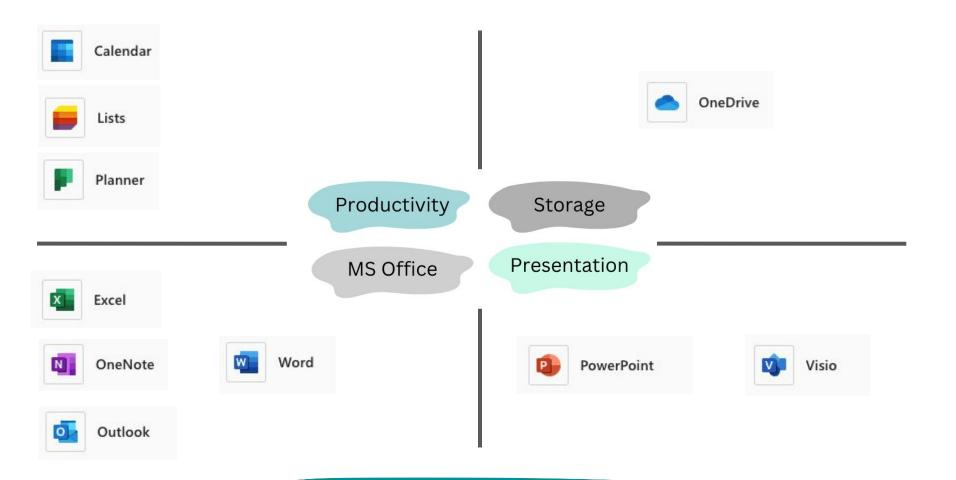


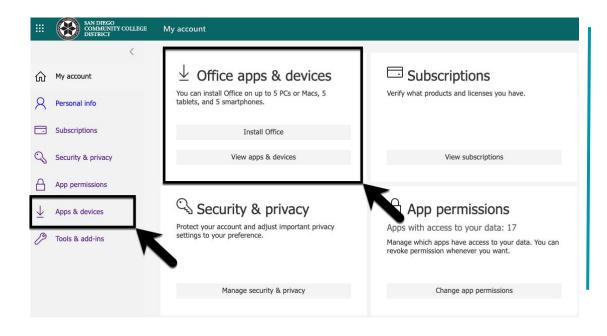
- Students will submit a ticket to request a key fob
- Once a key fob is setup, student will receive a 6-digit code when logging in
- Key fob should be treated as a wallet
- Battery life 5-7 years
- First key fob free, replacement: \$16/each



• **No**, if you are using a public computer or workstation







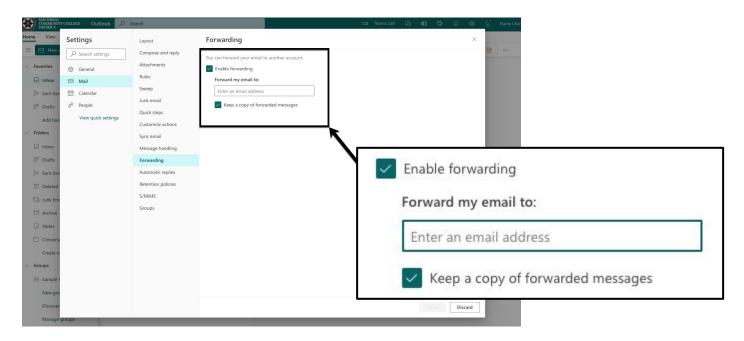
Ways to access Microsoft 365 with your SDCCD student email account:

- 1. Download to desktop
- 2. Internet Browser
- 3. Mobile App

Q1: What happens to the student email address when a student does a name change?

- Turn in a mySDCCD Help Desk ticket to request a name change (This is only for LEGAL NAME CHANGE)
 - a. Government Issued Photo ID
 - b. Name Change Supporting Document
- 2. Name change will be processed in the student portal
- **3.** Once the name change is reflected in the student portal and the ticket is marked as "Done", student will receive an email notifying of the change.
 - *Processing time for a new email: 24 hours once student portal is updated **When a student has a new email with an updated name, they do not have to reset their MFA.

Q2: What to do if a student does not want to use their SDCCD student email?



Q3: How long will student have access to their student email and Microsoft 365 apps?

- Students will have access as long as they are enrolled in City, Mesa, Miramar, or CCE
- Will lose access after 4 semesters of not attending
 Example: Student will lose access in Spring 2024 if they did not enroll in Fall 2023, Summer 2023, Spring 2023, and Fall 2022
- Will be assigned to same email address if returning

Q4: Where can students find help for topics on student email and Microsoft 365?





- SDCCD Website https://www.sdccd.edu/student

 s/student-email.aspx
- Step-By Step Instructions on Jira https://mysdccd.atlassian.net/w iki/spaces/MYS/pages/191374 9505/How+to+setup+your+stud ent+email+and+Microsoft+365

In Development...

- Communication campaign on SDCCD social media platforms
- Align information on all emails, websites, and platforms
- Training and overview on campuses and departments
- Key fob

If you need assistance, such as, "resetting MFA", "cannot log in", etc:

Email: <u>support@student.sdccd.edu</u>

Call: 619-388-1140